

JGC Corporation



- Established in 1928.
- **Provide EPC services for** various areas.
- **Experiences in over 85** different countries worldwide.



















Copyright 2020 JGC All Rights Reser

Global Approach to GHG Reduction



History

1992 Adoption of United Nations Framework Convention on Climate Change (UNFCCC)

1997 Adoption of Kyoto Protocol in COP 3

2015 Adoption of Paris Agreement in COP 21

2019 COP 25 in Madrid, Spain

Below <u>2°C</u> and pursuing efforts to limit it to <u>1.5°C</u>.



Source: Homepage of United Nations

Copyright 2020 JGC All Rights Reserve

JGC's Approach to GHG Reduction

Leaders Panel 3

"Business Strategies and Technological Challenges"

JGC's Technological Challenges!!

1 HiPACTTM



2 DDR Membrane



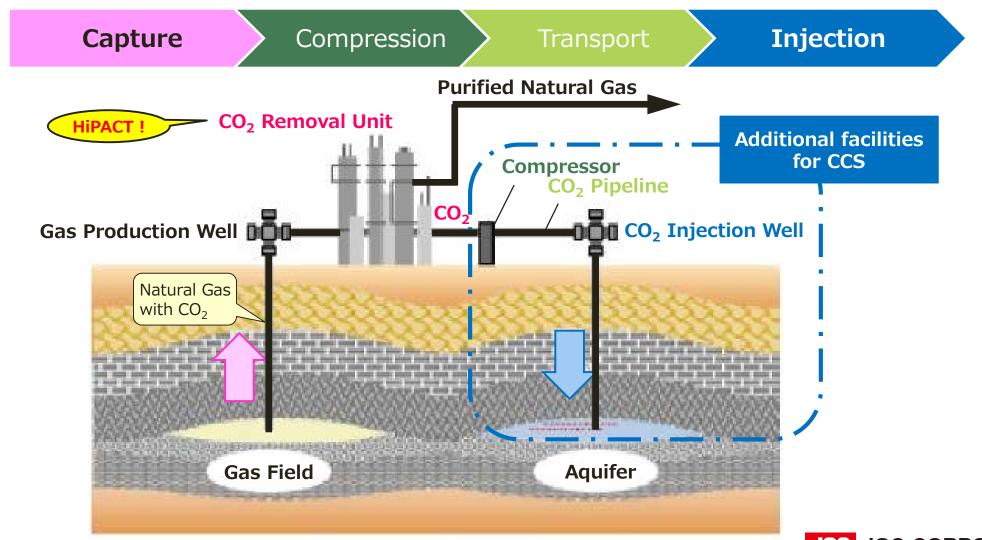
JGC's Approach to GHG Reduction

1 HiPACTTM

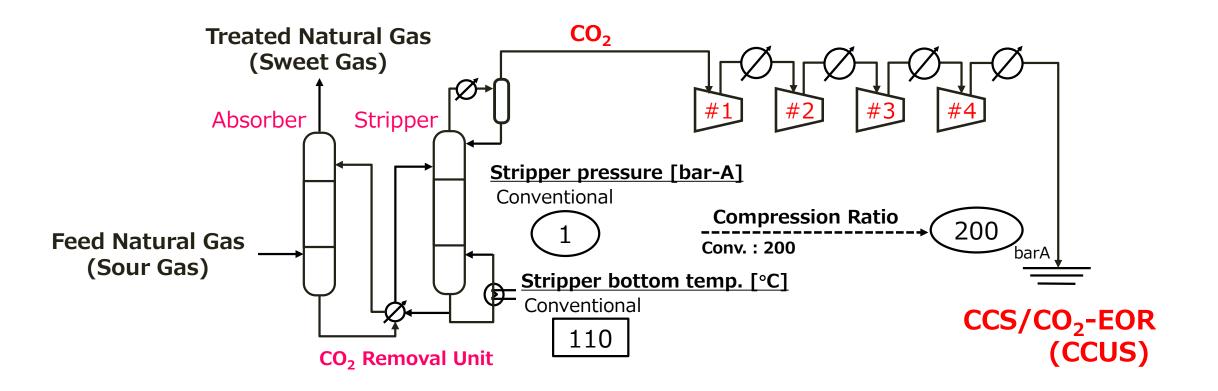


Copyright 2020 JGC All Rights Reserv

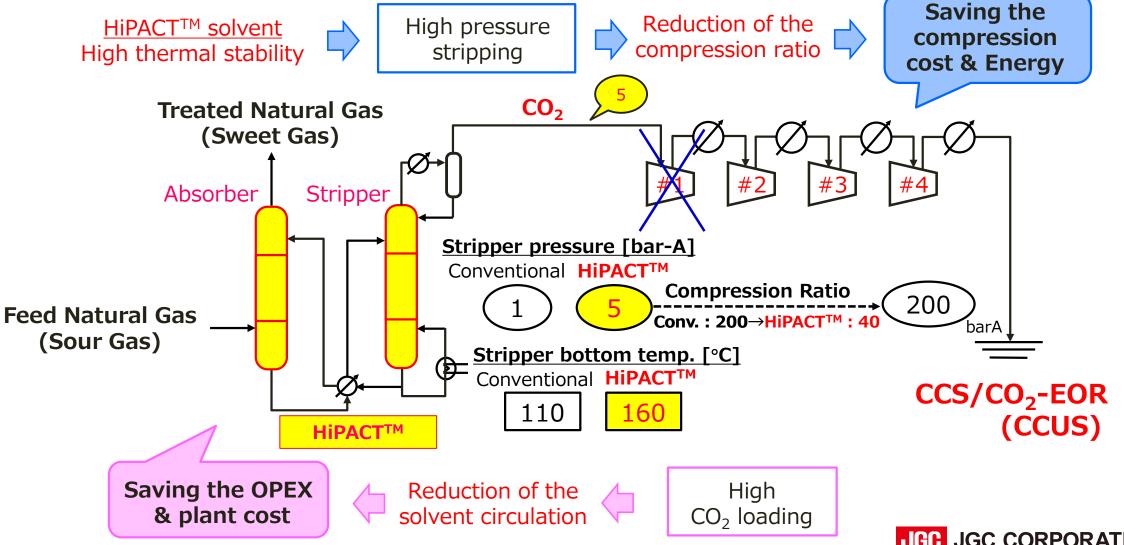
CCS in Natural Gas Processing



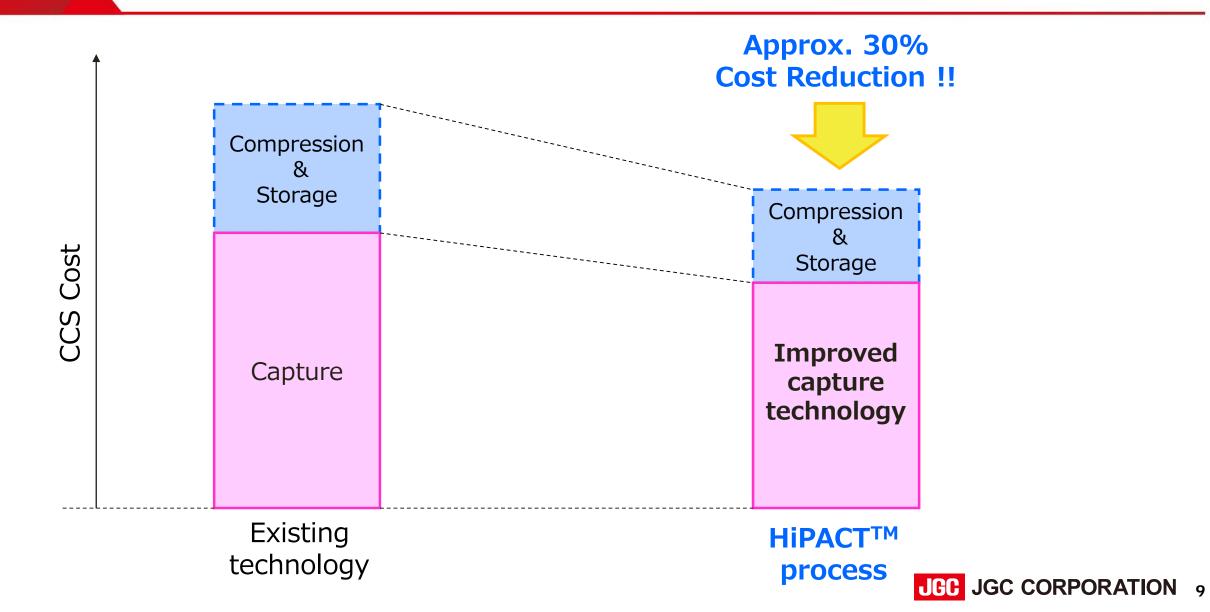
Amine Process: with CCS



HiPACTTM process: The excellence



HiPACTTM Advantages



Development Load Map of HiPACTTM

https://www.inpex.co.jp/news/assets/pdf/20110217-a.pdf



JGC R&D Center (Oarai)

Autoclave Test (2004-)



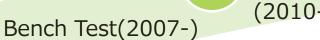
JGC R&D Center (Oarai)



INPEX Corporation (Nagaoka)

Demonstration Test (2010-)

Commercial Plant (2015-)





NIS a.d. Novi Sad (Serbia)









Our success: 1st commercial plant in Serbia

Commercial plant

Application	Natural gas processing with CCS
Company	Naftna Industrija Srbije (NIS)
Location	Elemir-Vojvodina, Serbia
Design	500,000–800,000 Sm³/day of Natural gas at CO ₂ 18–30 vol.%
Operation	January 2015



Commercial HiPACT™ plant (NIS, Serbia)*1

From the operational experience with NIS:

- ✓ HiPACTTM unit is user-friendly and not difficult to operate. So far, no major issues have been experienced.
- ✓ Higher CO₂ stripping pressure is realized. The solvent is stable when exposed to high temperatures in the stripping section.

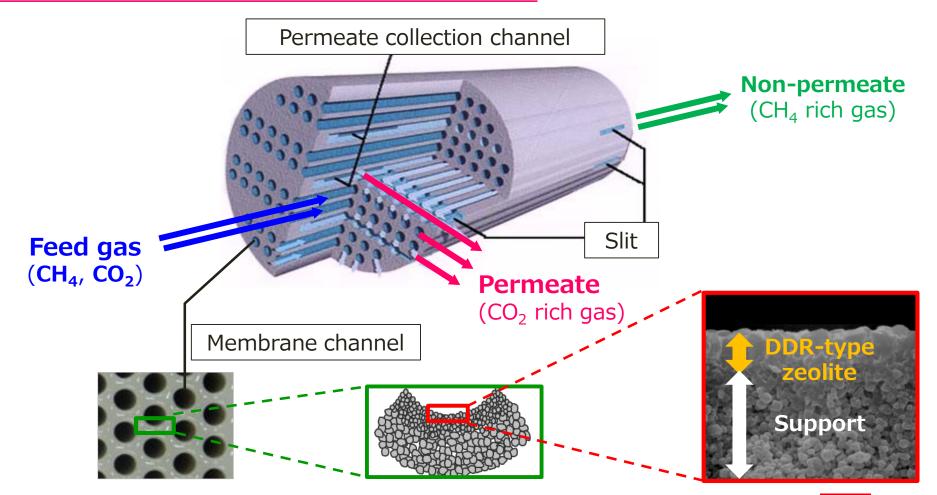
JGC's Approach to GHG Reduction

2 DDR Membrane



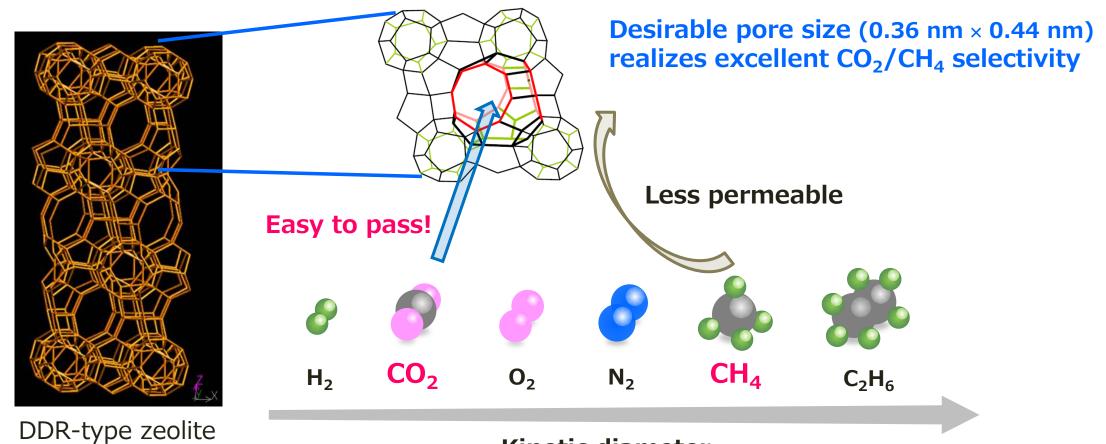
Overview of DDR Membrane

Uniform & defect-free membrane



Mechanism and Feature

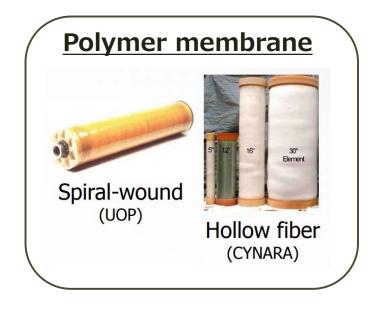
Unique nano-porous material



Kinetic diameter

Comparison with Polymer Membrane

CO₂ Separation Membrane

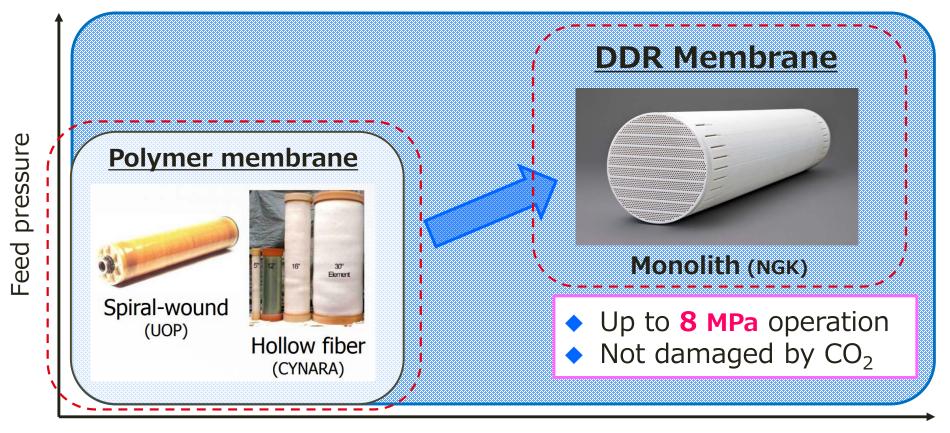


VS



For High Pressure and CO₂ Concentration

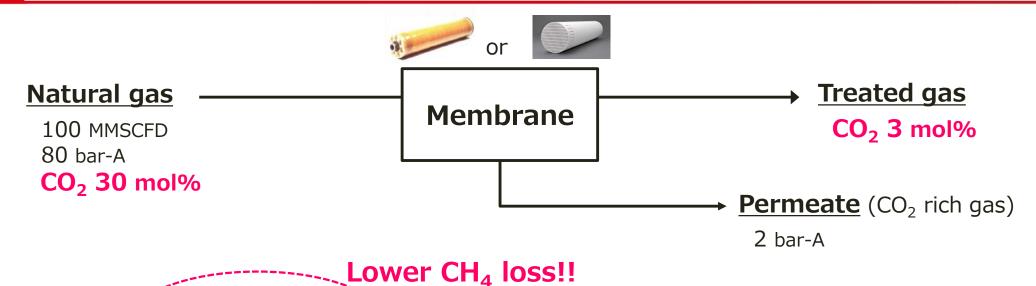
Tough under high CO₂ condition

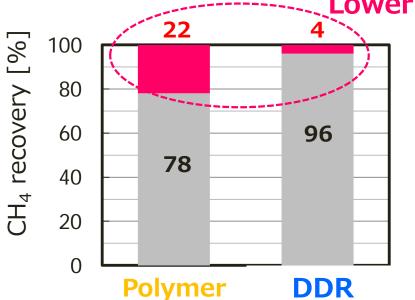


CO₂ concentration

Copyright 2020 JGC All Rights Reserved

Low Methane Loss in Permeate Gas





	Polymer	DDR
CH ₄ loss [%]	22	4
Product gas [MMSCFD]	56	70
Sales*1 [MMUSD/y]	54 =	→ 67

*1 Gas price: 3 USD/MMBtu

Development Load Map of DDR Membrane

Supported by > **JOGMEC**






Demonstration Test

(2020-)



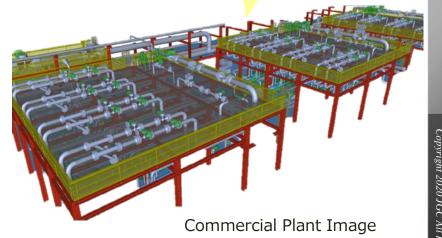
In Oarai

Field Performance Test (2017-)









Commercial Plant

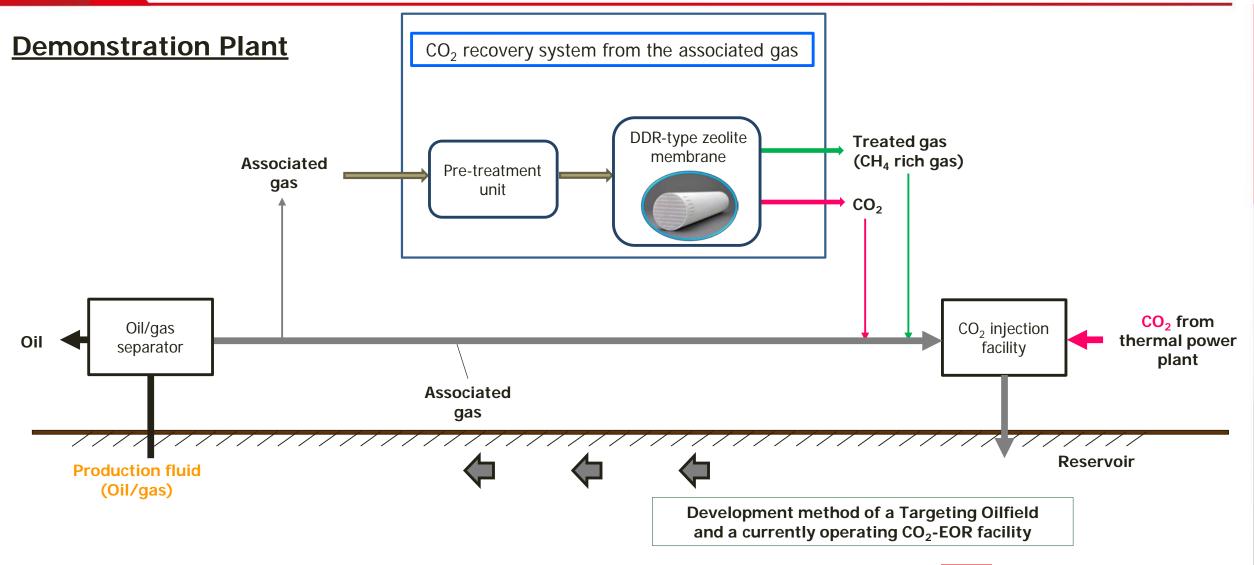
(202X-)





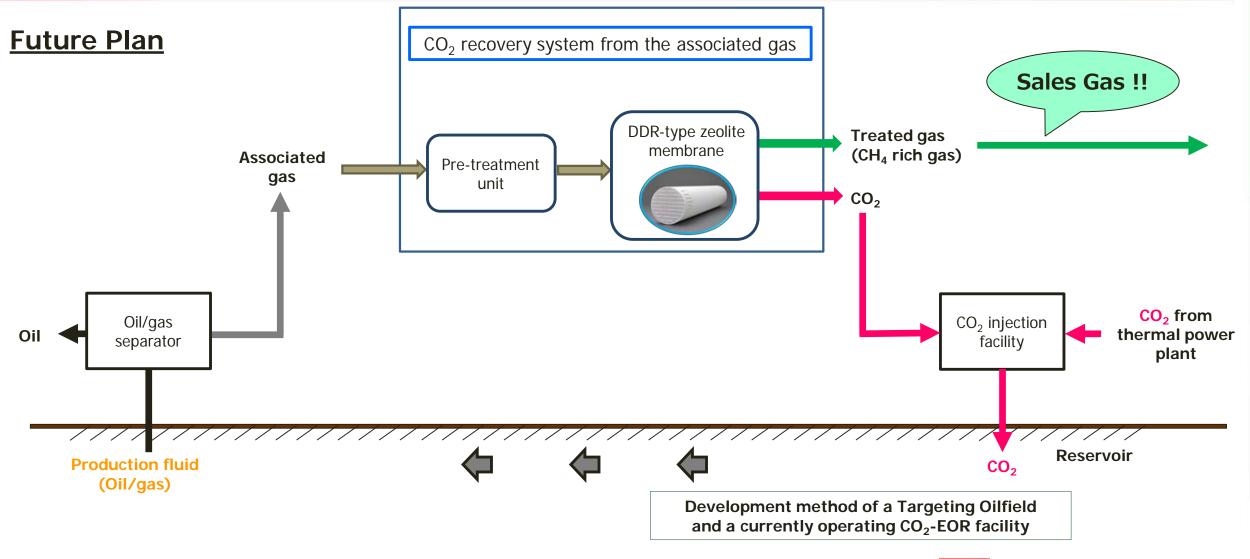
opyright 2020 JGC All Rights Reserv

Industrial Demonstration Test for CO₂-EOR



opyright 2020 JGC All Rights Reserv

Commercial Facility for CO₂-EOR



Summary

♦ HiPACTTM process is available for more economical CCS/CCUS project with higher pressure recovery of CO₂.



DDR Membrane is coming soon! Field performance test has been successfully completed, and industrial demonstration test will be started this year.



JGC Corporation would like to contribute to the GHG reduction by CCS/CCUS project with our advanced CO₂ removal technologies.

Thank you very much

JGC Corporation

Technology Innovation Center

Mitsuo Morita

morita.mitsuo@jgc.com

+81-45-682-8371

in general for JGC's technology

technology@jgc.com